

2022-23 District Overview



50 11 10 1 1

ementary middle high adult virtual schools schools education school

(Includes 2 alternative schools, 1 community day school, and Anderson School to serve our diverse students.)


K-12 Enrollment:

46,509 students


Student Diversity

81.5% Hispanic

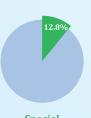
9.4% African American











86.4%

Special Education

Socioeconomically Disadvantaged

Homeless: 7.3% Foster Youth: 0.8%

Graduation Rate







93.6%

California Gold Ribbon Schools

- Hillside Elementary School
- Kimbark Elementary School
- Norton Elementary School
- · Roosevelt Elementary School
- Thompson Elementary School
- Richardson PREP HI Middle School
- Serrano Middle School



Educational Results Partnership Honor Roll

- Hillside Elementary School
- Kimbark Elementary School
- North Verdemont Elementary School
- Palm Avenue Elementary School
- Richardson PREP HI Middle School

Middle College High School

• Rodriguez PREP Academy





High Schools

Sierra High School

California

School

Model Continuation

San Andreas High School

Green Ribbon School

Kimbark Elementary



International Baccalaureate (IB)

- Bob Holcomb Elementary School
 - Cesar E. Chavez Middle School
- Arroyo Valley High School
- · Cajon High School



Curtis, Golden Valley, King and Serrano Middle Schools

PBiS Implementation Awards







California
Distinguished
Schools



National Center for Urban School Transformation (NCUST) School




12 Golden Bell Award-Winning Programs

- SANKOFA
- Customer Service
- BE STILL: (Be Extra Stable to Increase Lifelong Learning)
- Beyond Pathways: San Bernardino City USD Continuum of Transition Services program
- Cal-SAFE for Teen Parents (California School-Age Families Education Program)

- City of Readers
- Demonstration Teacher Program
- Grow Our Own
- Middle College High School
- Onboarding Program
- Operation Student Recovery
- San Manuel Partnership

Learners



Advancement Via Individual **Determination (AVID)**

current AVID Elective students - 7th to 12th 2,913 grades

34 current Secondary AVID Elective course teachers at 17 district secondary sites

2022 AVID Elective A-G completion rate **78%** (district 39%)

2022 graduation rate of AVID Elective 100%

students (district 90%)

2022 AVID ELective absenteeism rate 7.6%

(district 9.7%)

AVID Elective student-led tutorial are in a 7 to 1 ratio with **AVID tutors**

Annual Scholarship Report

for 2021-22

\$11,031,600

Total Scholarships

Annual Grant Report for

2021-22

\$19,219,830

Total Grants

Dual Immersion Program

Twenty-four schools offer a Dual Immersion program. Beginning in kindergarten, students receive instruction and practice in the core curriculum in English and Spanish.

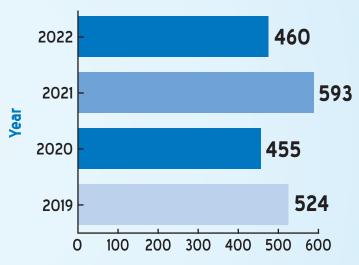


Dual Immersion Schools ······

- Anton Elementary
- Belvedere Elementary
- **Bradley Elementary**
- **Brown Elementary**
- 5. Cypress Elementary
- **Gomez Elementary**
- 7. Jones Elementary
- 8. Lankershim Elementary
- 9. Lincoln Elementary
- 10. Marshall Elementary
- 11. Muscoy Elementary
- 12. Bonnie Oehl Elementary

- 13. Riley College PREP Academy
- 14. Rio Vista Elementary
- 15. Roberts Elementary
- 16. Roosevelt Elementary
- 17. Urbita Elementary
- 18. Vermont Elemantary
- 19. Warm Springs Elementary
- 20. Wilson Elementary
- 21. Bing Wong Elementary
- 22. Arrowview Middle School
- 23. Paakuma' K--8 School
- 24. San Bernardino High School

State Seal of Biliteracy



Number of Students



School District Budget

756,469,982

for 2020-21

\$16,245 Spent Annually Per Studen

